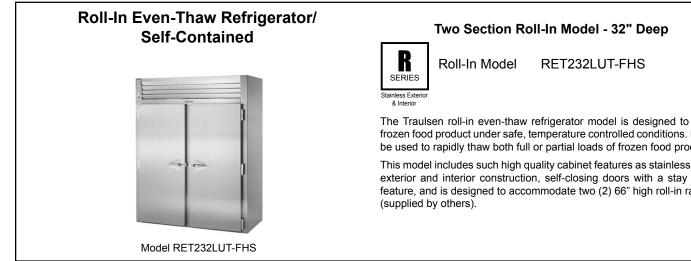
Model Specified:



Standard Product Features

- Stainless Steel Exterior & Interior
- Special Refrigeration System/Air Flow Design Promotes Rapid, Safe Thawing Of Frozen Food Product
- Full Length Stainless Steel Doors With Locks
- **Exterior Mounted Dial Thermometer**
- Self Closing Doors With Stay Open Feature at 120 Degrees
- Guaranteed For Life Cam-Lift Hinges
- Guaranteed For Life Horizontal Work Flow Door Handles
- Standard Door Hinging: Left/Right (other hingings available)
- Automatically Activated Incandescent Lights
- Stainless Steel Breaker Caps
- Automatic Non-Electric Condensate Evaporator
- Magnetic Snap In Door Gaskets
- Gasket Protecting Metal Door Liner
- Automatic Non-Electric Condensate Evaporator
- Stainless Steel Roll-In Rack Guides & Door Threshold Ramps
- Stainless Steel One-Piece Louver Assembly
- 9' Cord & Plug Attached
- One Year Parts and Labor Warranty
- Five Year Compressor Warranty

Options & Accessories

- Decorative Kool Klad Laminate Decor
- Stainless Steel Finished Back With Rear Louvers
- Two Year Service/Labor Warranty Available



Listed by Underwriters Laboratories Inc., to U.S. and Canadian safety standards and classified by Underwriters Laboratories in accordance with ANSI/NSF7.

Approval:

AW-03118



TRAULSEN 4401 BLUE MOUND RD. PHONE 1 (800) 825-8220 Website: www.traulsen.com

FT. WORTH, TX 76106 FAX-MKTG. 1 (817) 624-4302 SECTION 7-9

The Traulsen roll-in even-thaw refrigerator model is designed to thaw frozen food product under safe, temperature controlled conditions. It can be used to rapidly thaw both full or partial loads of frozen food product.

This model includes such high quality cabinet features as stainless steel exterior and interior construction, self-closing doors with a stay open feature, and is designed to accommodate two (2) 66" high roll-in racks

Project

Quantity

Item #

CSI Section 11400

Model Specified:

Specifications

CONSTRUCTION, HARDWARE AND INSULATION

Cabinet exterior, including front, one piece sides, louver assembly and doors are constructed of heavy gauge stainless steel. Cabinet interior is constructed of stainless steel. Exterior cabinet top, back and bottom are constructed of heavy gauge aluminized steel. The interior floor is constructed of stainless steel and insulated with 34° of resilient cork. A readily attachable stainless steel ramp is provided.

Doors are equipped with removable plug cylinder locks and guaranteed for life camlift, gravity action, self-closing metal, glide hinges with stay open feature at 120°. Hinges include a switch to automatically activate the interior incandescent lighting. Guaranteed for life, work flow door handle is mounted horizontally over recess in door which limits protrusion from door face into aisleways.

Vinyl magnetic door gaskets assure tight door seal and are easily removable for cleaning. Cabinet contains high density, non-CFC, foamed in place polyurethane insulation.

DIMENSIONAL DATA	RET232LUT-FHS
Net Capacity cu. ft.	74.3 (2105 cu l)
Length - Overall in.	68 (172.7 cm)
Depth - Over Body in.	32 (81.3 cm)
Depth - with door open 90°	63¼ (160.7 cm)
Depth - Overall in.	35% (90.3 cm)
Clear Door Width in.	27¼ (68.8 cm)
Clear Full Door Height in.	665/16 (168.4 cm)
Height - Overall in.	83¼ (211.5 cm)
ELECTRICAL DATA ¹	
Voltage	208/115/60/1
Feed Wires with Ground	4
Full Load Amperes	16.0
REFRIGERATION DATA ¹	
Refrigerant	R-404A
BTU/HR ² (HP)	3790 (3/4 HP)
CARTON DIMENSIONS	
Length - Crated in.	73 (185 cm)
Depth - Crated in.	44 (112 cm)
Height - Crated in.	92½ (235 cm)
Volume - Crated cu. ft.	172 (4872 cu l)
WEIGHT DATA	
Net Weight - Uncrated lbs.	700 (318 kg)
Gross Weight - Crated lbs.	865 (392 kg)

NOTES

- NOTE: Figures in parentheses reflect metric equivalents. 1= Wattage is determined by listed amps X listed volts X an average run time of
 - 70% for refrigerators and 80% for freezers.
- 2= Based on a 90 degree F ambient and 20 degree F evaporator.

Equipped With One NEMA L14-20P Plug

Full load amps and plug style may vary depending on electrical options chosen and condensing unit employed.

REQUIRED CLEARANCES

In order to assure optimum performance, the condensing unit **MUST** have an adequate supply of air for cooling purposes. Therefore, the operating location must either have a minimum of 12" clearance overhead of the condensing unit or allow for unrestricted air flow at the back of the unit. Clearance of at least 12" above is required in order to perform certain maintenance tasks.

NOTE: When ordering please specify: Voltage, Hinging, Door Size, Options and any additional warranties.

Continued product development may necessitate specification changes without notice. Part No. TR35852 (revised 1/07)

SECTION 7-9 TRAULSEN 4401 BLUE MOUND RD. PHONE 1 (800) 825-8220 Website: www.traulsen.com

FT. WORTH, TX 76106 FAX-MKTG. 1 (817) 624-4302

REFRIGERATION SYSTEM

A top mounted, self-contained, balanced refrigeration system using R-404A refrigerant is conveniently located behind the one-piece louver assembly. It features a plenum effect blower, large, high humidity evaporator coil located outside the food zone, coated with a plastic to retard corrosion, and a top mounted non-electric condensate evaporator. Heaters and fans mounted in the mullion facilitate the even-thaw process. A cord and plug is supplied standard. Standard operating temperature is 37-41°F.

INTERIOR ARRANGEMENTS

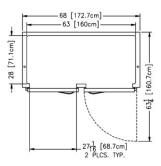
This model is designed to accommodate two (2) roll-in racks. Readily removable, interior mounted, stainless steel guides for racks are provided for protection. Maximum rack size with wheels inboard of frame is 27" wide by 29" deep by 66" high. Racks supplied by others.

WARRANTIES

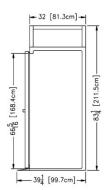
Both a one year parts and labor warranty and a five year compressor warranty (selfcontained models only) are provided standard. An optional 2nd year extended parts and labor warranty is also available.



Elevation - RET232LUT-FHS



Plan - RET232LUT-FHS



Section - RET232LUT-FHS

